

TSX: STGO / OTCQX: STPGF / WKN: A2JMMP

MONGOLIA'S LEADING PRECIOUS METALS COMPANY

CORPORATE PRESENTATION

OCTOBER 2024

www.steppegold.com



Disclaimer

TECHNICAL INFORMATION

The technical and geoscientific content in this presentation in respect of the ATO Gold Project has been compiled, reviewed and approved by Enkhtuvshin Khishigsuren, Vice President of Exploration of the Company and a "Qualified Person" as defined by NI 43-101. Scientific and technical information relating to the mineral properties mentioned in this presentation and the Feasibility Study that are considered to be material mineral properties of Steppe Gold Ltd. (the "Company" or "Steppe Gold") are contained in Steppe Gold's annual information form for the year ended December 31, 2021, and the NI 43-101 technical report entitled "Altan Tsagaan Ovoo Project (ATO) 2022 Mineral Resources & Reserves Report (NI 43-101)", dated November 6, 2022.

The technical and geoscientific content in this presentation in respect of the Boroo Gold Mine and Ulaanbulag Gold Mine has been compiled, reviewed and approved by Tuvshinbayar Tumurkhuyag /MAusIMM (CP), a "Qualified Person" as defined by NI 43-101. Scientific and technical information relating to the mineral properties mentioned in this presentation and the Technical Report that are considered to be material mineral properties of the Company are contained in the NI 43-101 technical report entitled "Boroo and Ulaanbulag Gold Project NI 43-101 Technical Report", with an effective date of February 21, 2024.

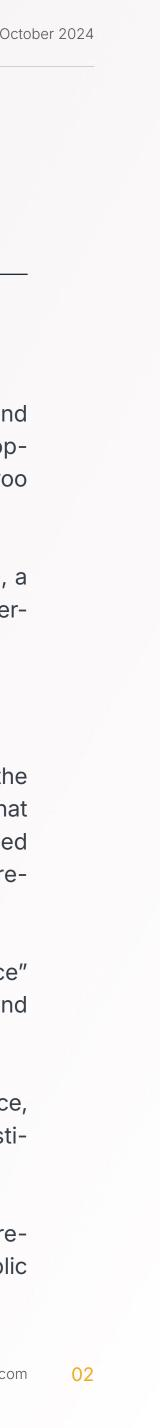
CAUTIONARY NOTE FOR UNITED STATE INVESTORS

Technical disclosure regarding our properties included herein (the "Technical Disclosure") has not been prepared in accordance with the requirements of United States securities laws. Without limiting the foregoing, the Technical Dis- closure uses terms that comply with reporting standards in Canada and certain estimates are made in accordance with NI 43-101. NI 43-101 is a rule developed by the Canadian Securities Administrators that establishes standards for all public disclosure an issuer makes of scientific and technical information concerning mineral projects. Unless otherwise indicated, all mineral reserve and mineral resource estimates contained in the Technical Disclosure have been prepared in accordance with NI 43-101 and the Canadian Institute of Mining, Metallurgy and Petroleum Classification System. These standards differ significantly from the requirements of SEC Industry Guide 7, and resource information contained in the Technical Disclosure may not be comparable to similar information disclosed by U.S. companies.

The definitions of proven and probable reserves used in NI 43-101 differ from the definitions in SEC Industry Guide 7. In addition, the terms "mineral resource", "measured mineral resource", "indicated mineral resource" and "inferred mineral resource" are defined in and required to be disclosed by NI 43-101; however, these terms are not defined terms under SEC Industry Guide 7 and normally are not permitted to be used in reports and registration statements filed with the Securities and Exchange Commission (the "SEC").

Investors are cautioned not to assume that any part or all of mineral deposits in these categories will ever be converted into reserves. "Inferred mineral resources" have a great amount of uncertainty as to their existence, and great uncertainty as to their economic and legal feasibility. It cannot be assumed that all or any part of an inferred mineral resource will ever be upgraded to a higher category. Under Canadian securities laws, estimates of inferred mineral resources may not form the basis of feasibility or pre-feasibility studies, except in rare cases.

Additionally, disclosure of "contained ounces" in a resource is permitted disclosure under Canadian securities laws, however the SEC normally only permits issuers to report mineralization that does not constitute "reserves" by SEC standards as in place tonnage and grade without reference to unit measurements. Accordingly, information contained in the Technical Disclosure may not be comparable to similar information made public by U.S.companies subject to the reporting and disclosure requirements of United States federal securities laws and the rules and regulations thereunder.



Disclaimer

FORWARD-LOOKING INFORMATION

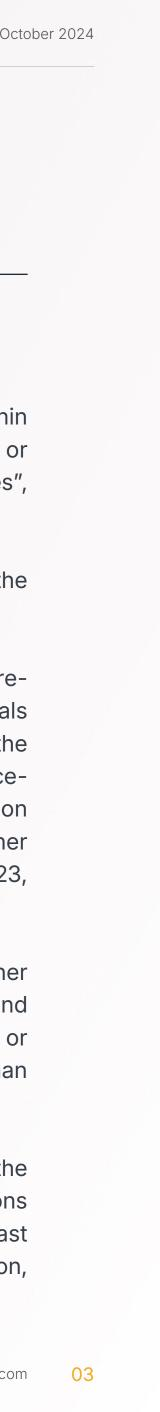
This presentation, together with any supplements and any other information that may be furnished to prospective investors by the Company, includes "forward-looking information" or "forward-looking statements" within the meaning of Canadian securities law. All statements, other than those of historical fact, which address activities, events, outcomes, results, developments, performance or achievements that the Company anticipates or expects may or will occur in the future (in whole or in part) should be considered forward-looking information. Statements containing the words "expected", "will", "potential", "projected", "future", "plans", "opportunities", "commit" and in each case, their negative and words of similar meaning are intended to identify forward-looking information.

Certain statements in this presentation are considered to be forward-looking information, which include the expected gold production and other financial metrics of the Company and Boroo Gold LLC ("Boroo Gold"); the anticipated cash flow of the Company and Boroo Gold; the Company's operational position, potential, growth, success, commitments and strategy; the KPIs of the ATO Gold Mine; and other matters.

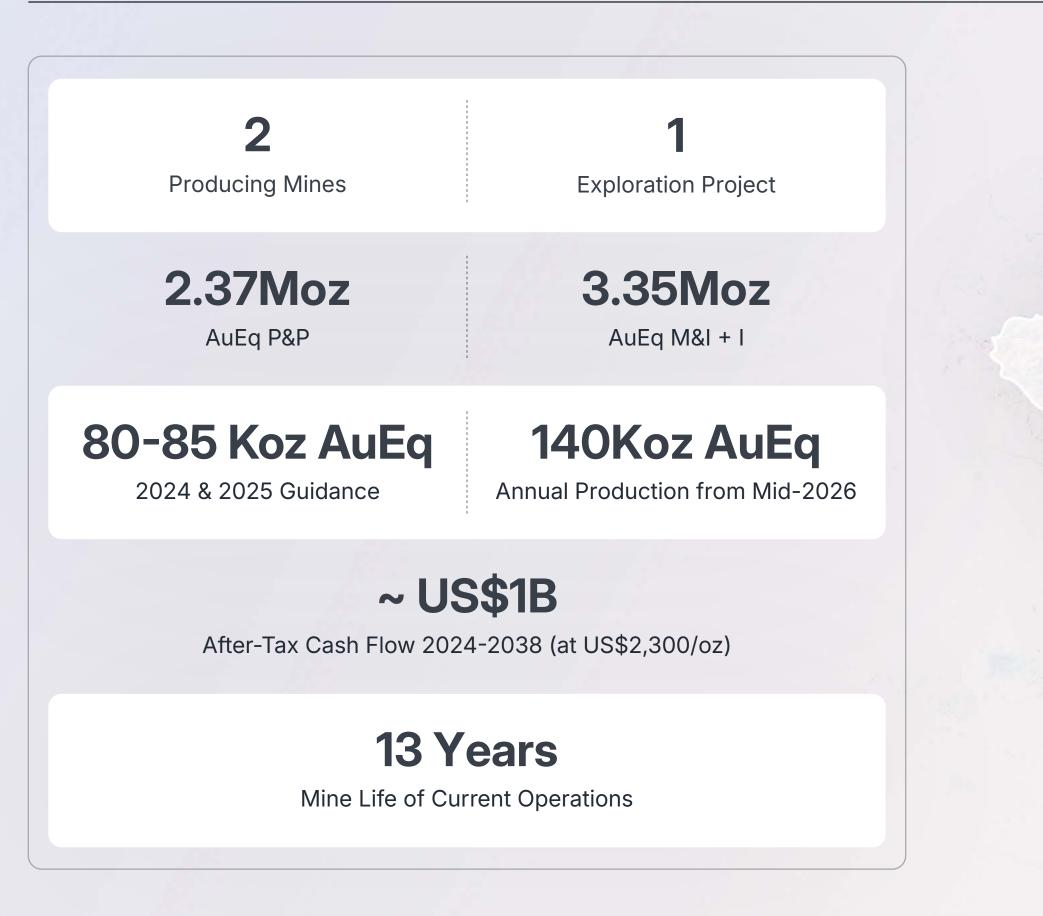
By their nature, forward-looking information involves numerous assumptions, known and unknown risks and uncertainties, both general and specific, that contribute to the possibility that the predictions, estimates, forecasts, projections and other forward-looking information will not occur. These assumptions, risks and uncertainties include, among other things, required shareholder, regulatory and stock exchange approvals; approvals from applicable Mongolian authorities; exercise of any termination rights under the share exchange agreement by and among the Company and Boroo Gold dated April 11, 2024 (the "Share Exchange Agreement") or the share purchase agreements between one of the Company's wholly-owned subsidiaries and Boroo Pte Ltd. or one of its affiliates dated April 11, 2024 (the "Share Purchase Agreements"); meeting other conditions precedent to each of the Share Exchange Agreement and the Share Purchase Agreements; the time required to prepare and mail the shareholder meeting materials, including the information circular; material adverse effects on the business, properties and assets of the Company or Boroo Gold; discrepancies between actual and estimated production and test results, mineral reserves and resources and metallurgical recoveries; and such other risk factors detailed from time to time in the Company's public disclosure documents, including, without limitation, those risks identified in the Company's annual information form for the year ended December 31, 2023, which is available on SEDAR+ at www.sedarplus.ca. Readers are cautioned that the foregoing list and the risk factors in the preliminary prospectus are not exhaustive.

Although the Company has attempted to identify important risks and factors that could cause actual actions, events or results to differ materially from those described in forward-looking information, there may be other factors and risks that cause actions, events or results not to be as anticipated, estimated or intended. These risks, uncertainties and assumptions could adversely affect the outcome and financial effects of the plans and events described herein are consistent with the forward-looking information contained in this presentation, those results or developments may not be indicative of results or developments in subsequent periods. There can be no assurance that the projected results can be realized or that actual results will not be materially higher or lower than those projected.

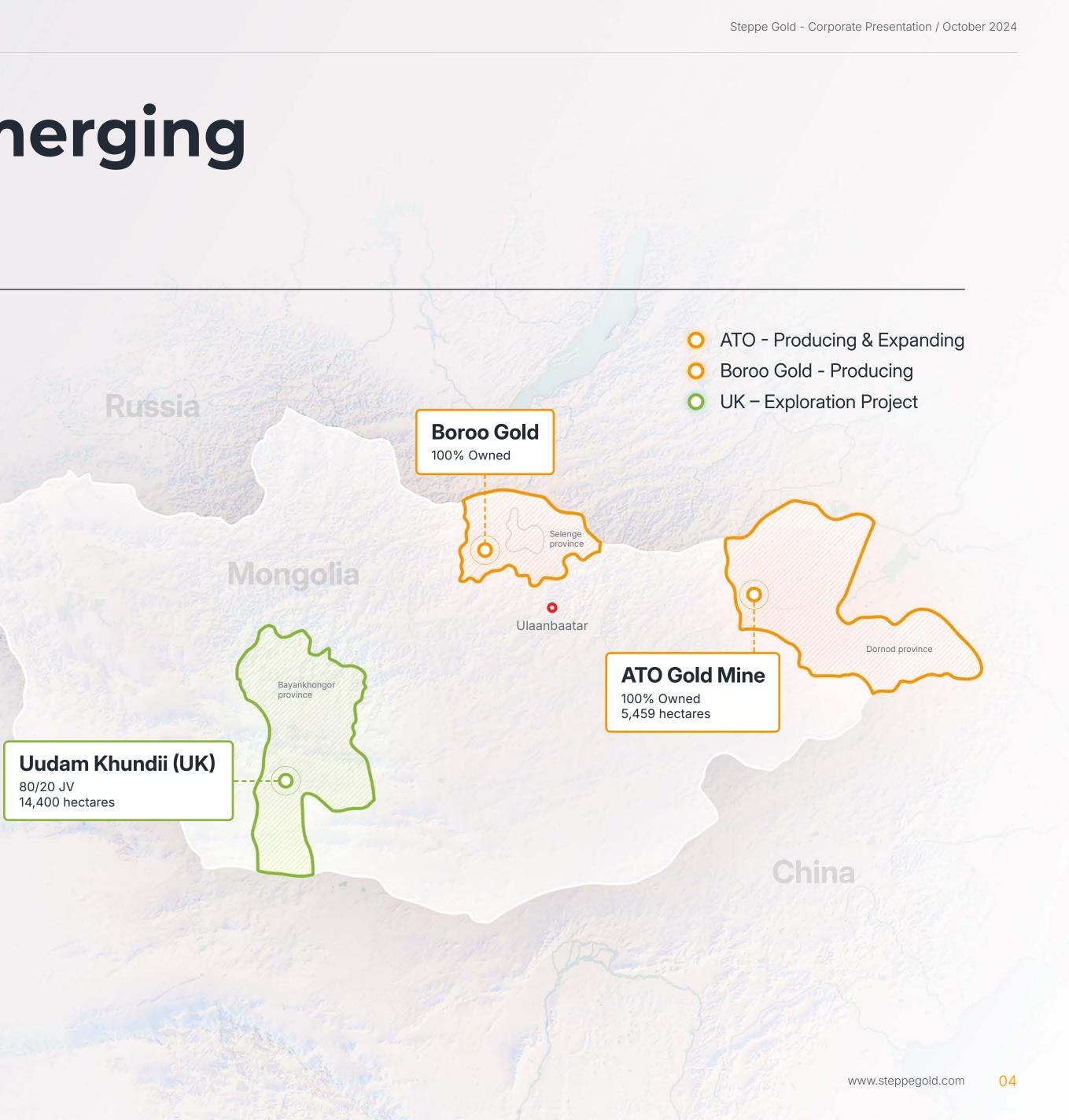
Forward-looking information contained in this presentation is based on the current estimates, assumptions, projections, beliefs and expectations of the Company, which the Company believes are reasonable as of the current date, and are subject to significant business, social, economic, political, regulatory, competitive and other risks, uncertainties, contingencies and other factors. Although the Company believes that the expectations reflected in the forward-looking statements and information are reasonable, there can be no assurance that such expectations will prove to be correct. Historical information contained in this presentation regarding past trends or activities should not be taken as a representation that such trends or activities will continue in the future. In this regard, certain financial information contained herein has been extracted from, or based upon, information available in the public domain and/ or provided by the Company. All forward-looking information in this presentation is expressly qualified in its entirety by this cautionary statement.



Multi-Asset, Low Cost, Emerging **Gold Producer**




The Company is assessing highly prospective projects in Mongolia for further acquisitions.



A Success story in Mongolia: Low cost, mining-friendly jurisdiction

Uniquely Positioned

- High-quality assets with upside
- Low-cost jurisdiction
- Fully-funded, high-return growth with strong partners
- Expanding margins & profitability
- Strong ongoing free cash flow generation
- Consistent execution
- Ongoing value creation



Why Mongolia?

Untapped Mineral Resources

- Exploration licenses 3.3%
- Mining licenses 1.2% of Mongolia's territory
- ~10% of mining licenses in operation, contributing:



Economic Stability

• Well-developed infrastructure

A Proud Mining Jurisdiction

• Investor friendly government policy

Strategic Location next to China

- Key Trade partner
- Shares 13 active trading border points

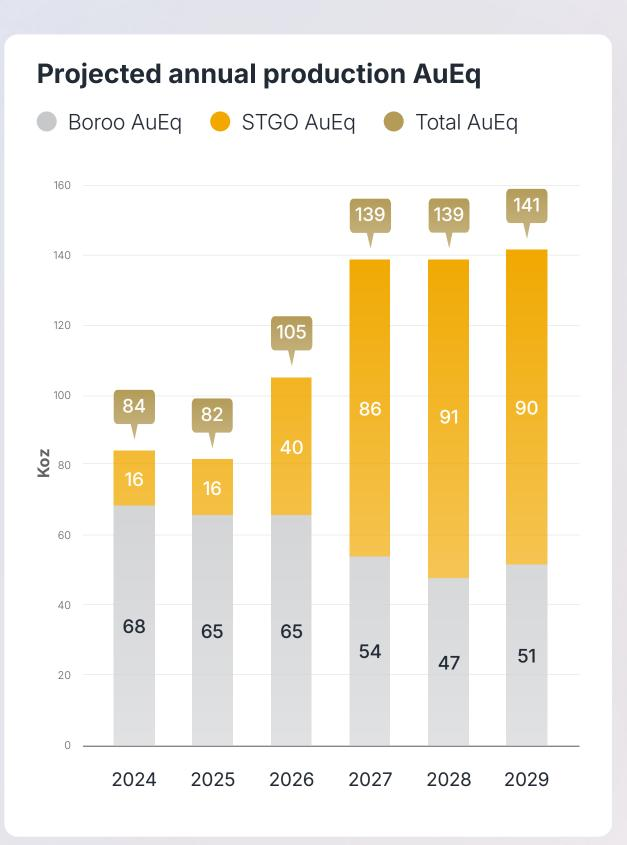
Skilled Young Workforce

• 50% of population less than 35

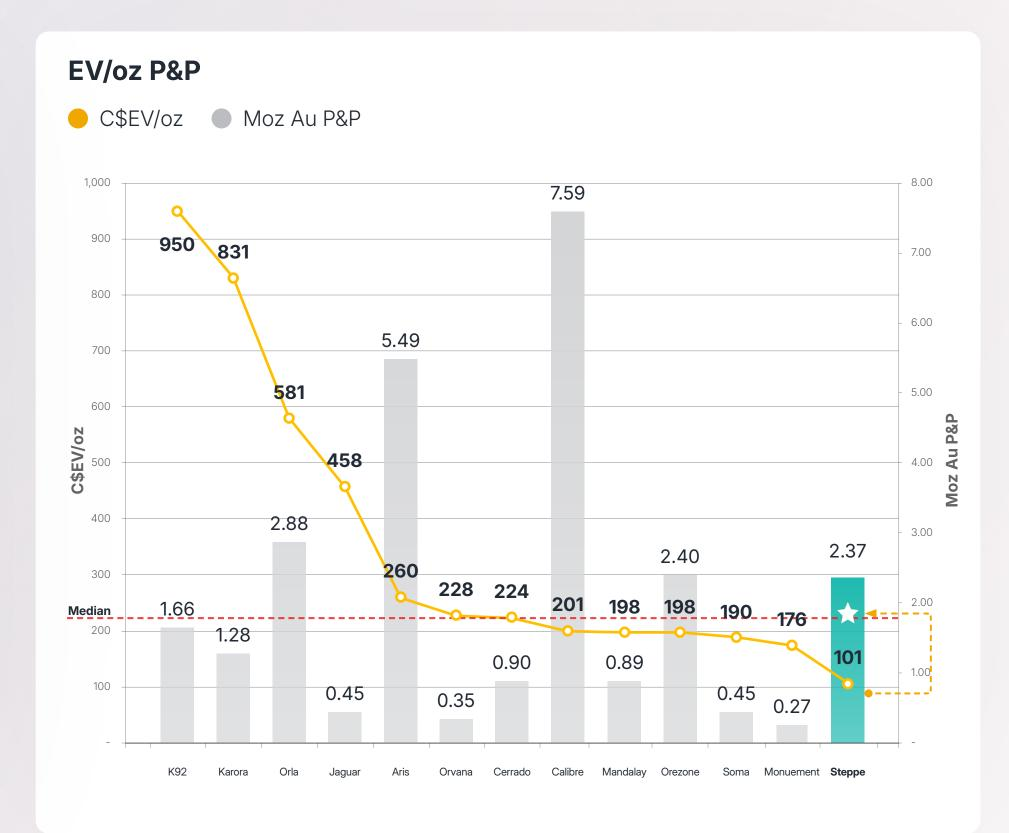


Multi-asset producer and Mongolia's fastest-growing gold company

Immediate production growth




Competitive valuation among peers



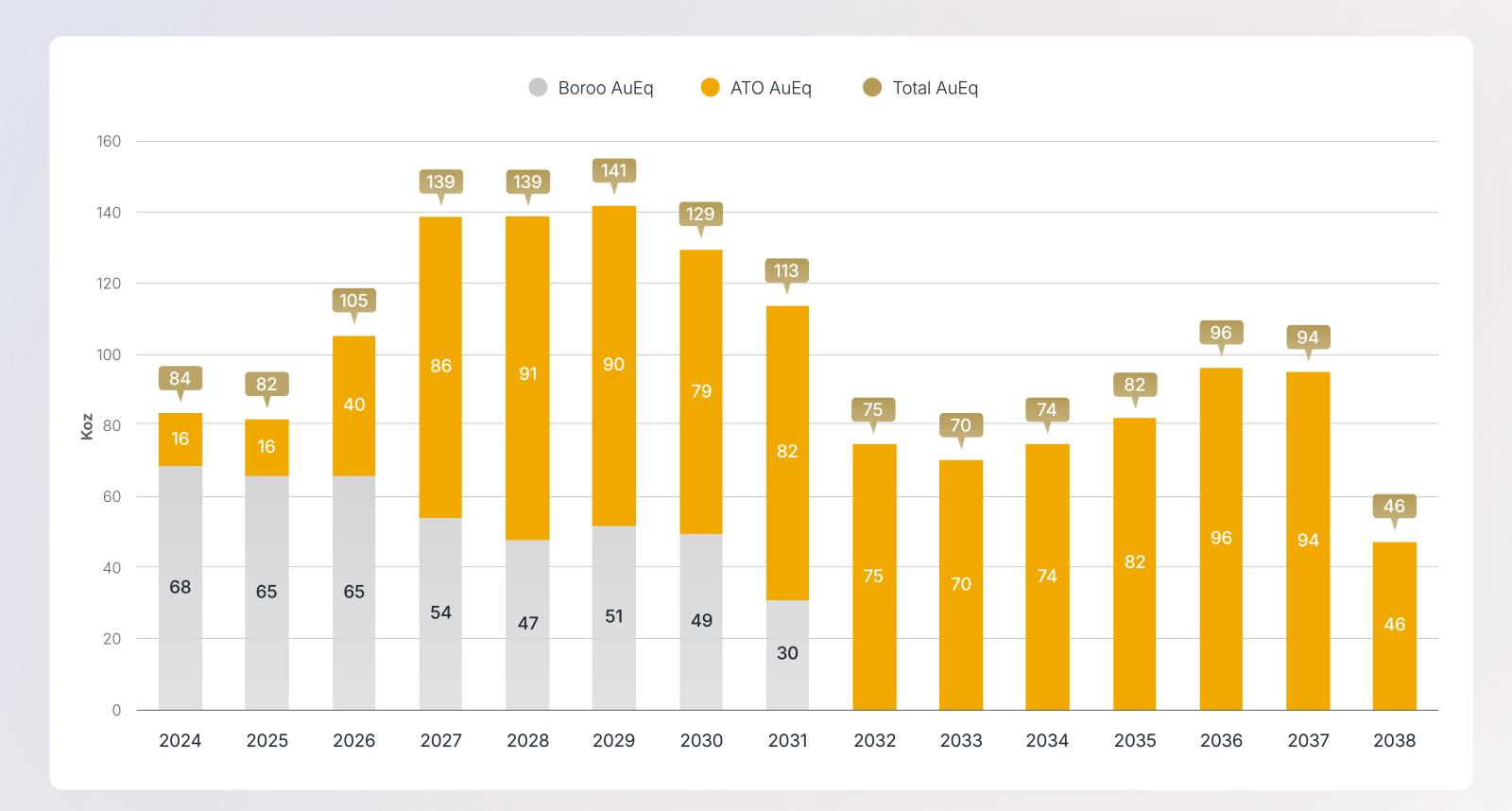
Strong potential for gold stocks

- Gold surges: Over 30% increase in 2024, the best since 1979
- Heightened geopolitical uncertainty
- Easing monetary policy: Lower interest rates
- Economic concerns
- Ongoing deficits & rising debt service costs
- Increased demand for gold-related investments



Growing production with low costs and operational efficiency

Projected annual production AuEq



~140Koz

Annual production with BG and ATO Phase2

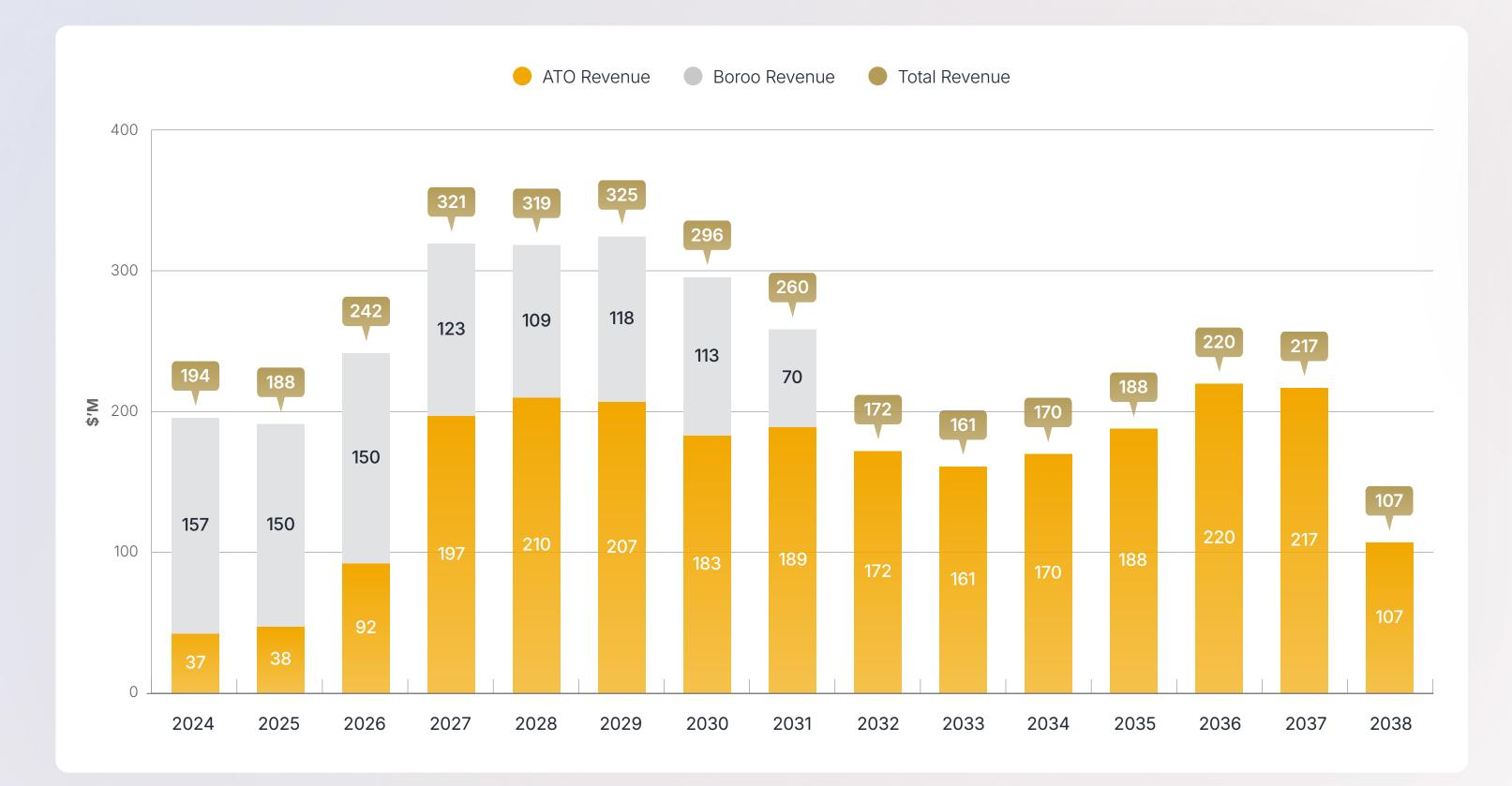
Declining costs

Driven by merger efficiencies and ATO Phase 2 ramp up



Over US\$3B in Revenue


ATO & Boroo Annual Revenue (at US\$2,300/oz Au)



2024-2038 Projection

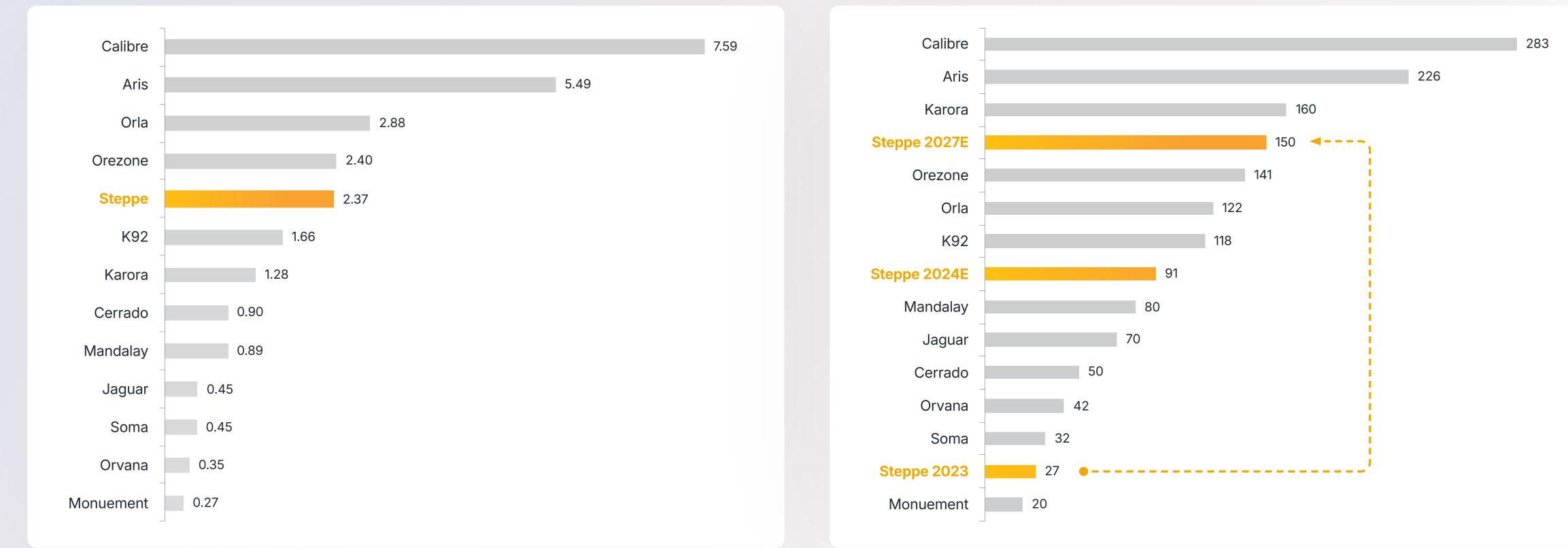
Production (AuEq)	1,469
Revenue (US\$M)	3,378
EBITDA (US\$M)	1,541
After-Tax Cash Flow (US\$M)	1,012
After-Tax NPV (7.5%) (US\$M)	585
AISC (\$US/oz)	1,064

www.steppegold.com 08



Strong reserve position and near-term expansion to support growth

Proven & Probable Reserves



Annual Production oz AuEq



Project Sequencing – Reserves Growth Pathway

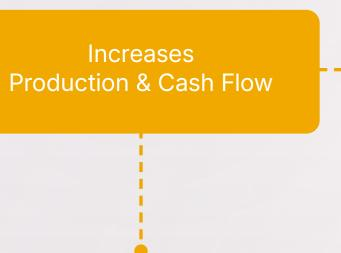




- ATO Phase 2
- Boroo Mine Expansion

Exploration & Acquisitions

- Uudam Khundii
- Acquisitions






Operating Mines

- Boroo Gold (Boroo Mine and Ulaanbulag Mine)
- ATO Phase 1





Opportunity for further growth and expansion

ATO

At Depth / Mungu

MUNGU:

Potential to expand Mungu pit to include drilled resources

ATO:

Potential at depth to expand pits or mine from underground

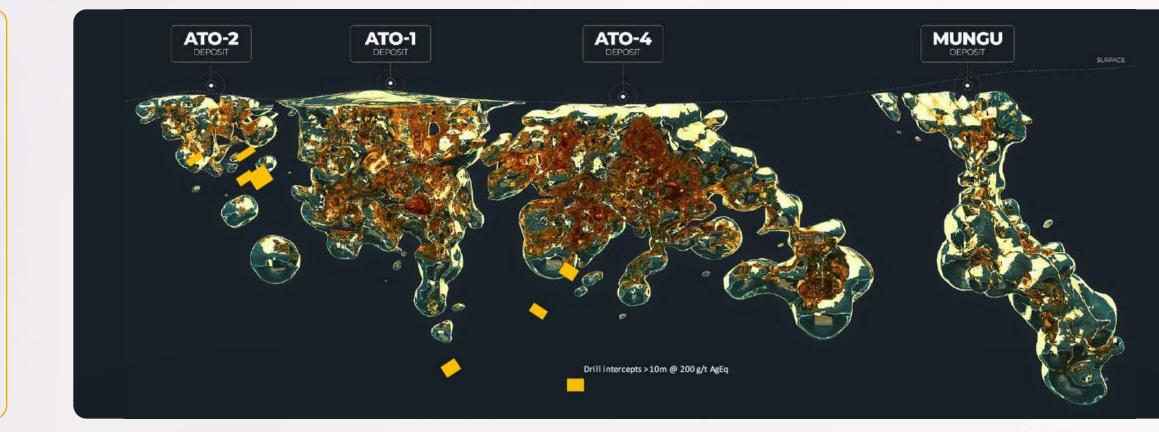
BOROO MINE

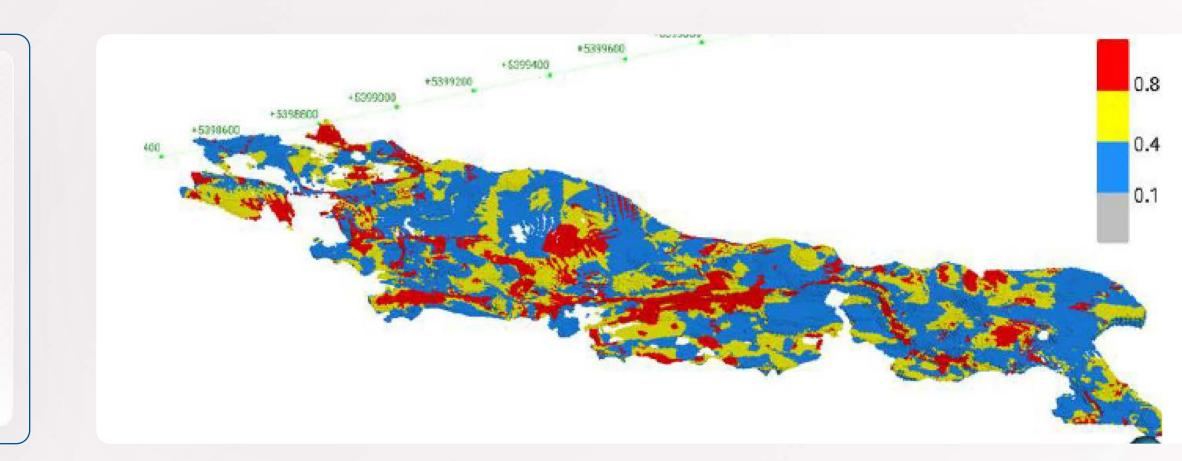
ULAANBULAG:

Additional mineralization opportunity exists to the south-east and east of the currently modeled deposit

BOROO:

Planning to conduct further exploration







Outlook and Near-Term Focus

- Combined production in 2024 and 2025 to be between 80K-90Koz
- ATO Phase II Expansion construction underway, on-track
- Steppe will receive C\$11.7 million in cash from the sale of Tres Cruces, payable in four instalments over 18 months starting Sept, 2024



- Near-term focus: Maximize production and cash flows, and complete Phase II Expansion
- Increase exploration activities at both production centers to extend resources, reserves, and production
- Consider further acquisitions



ESG Commitment

Scholarships and financial aid to 1,760 local students

Environmental:

- 95% Implementation Score on 2023 Environmental Management Plan (EMP)
- Signatory to Mongolian President's One Billion Tree Campaign
- ESG Report prepared in alignment with the Sustainability Accounting Standards Board (SASB) Metals & Mining Sustainability Accounting Framework

Social:

- +75% of workforce from local community
- preserve heritage of Buryat group

Safety at the Centre



• Community Relations is at the core of Steppe's operating culture: local oversight with a 9 member council, and

 Corporate procurement policy to use only local suppliers & vendors for economic development purposes

Successfull launched the UGAI CULTURE media project to

Governance:

- Regularly liaise and consult with all levels of government, while in compliance of all local regulatory requirements
- Committed to upholding governance best practices, diversity and inclusion
- Steppe's Board sets tone for our sustainability vision, through policies that safeguard our employees and the local environment, while creating long-term shareholder value



Management Team and Board



Bataa Tumur-ochir Chairman and CEO

Mr. Bataa Tumur-Ochir, a Mongolian citizen, has a wealth of global experience in the mining and oil and gas industry.

Mr. Bataa Tumur-Ochir is responsible for new business acquisitions, development and government and community relations. He is also responsible for daily operations in Mongolia.



Byambatseren Tsogbadrakh

President and Director

Ms. Byambatseren Tsogbadrakh, a Mongolian national, is a founding member of the Steppe Gold team.

With years of experience in the field of finance, she has progressively held senior positions within the Company for an extended period.



Mr. Dulguun Erdenebaatar was appointed as director of the Company, following the completion of the acquisition of Boroo Gold LLC. Over the past 10 years, he has specialized in metals and mining sector mergers and acquisitions, project development, and operational efficiency.

Mr. Dulguun holds an M.Sc. in Mega Project Management from Said Business School, Oxford University, UK.



Dr. Zamba Batjargal Director

Dr. Batjargal has more than 35 years' experience working for the government entities in Mongolia dealing with issues of environmental protection and climate change. He was the Minister of the Environment of Mongolia from 1990 to 1996.

Dr. Batjargal has extended experience of work outside of Mongolia being engaged in international and multilateral cooperation activities.



Sereenen Jargalan Director

Ms. Jargalan has been a professor at the Mongolian University of Science and Technology since September 2003 and head of the Department of Mineral Exploration since 2011 where she teaches Ore Geology and Metallogeny to Bachelors, Masters and Doctorate students.



Mr. Haggarty is the Managing Director of Haggarty Technical Services Corporation and a registered member of the Professional Engineers Ontario.

Mr. Haggarty has over 35 years of industrial experience both onsite and at a corporate level, involving several precious metal and copper producers, with a background in project design, commissioning, start-up, metallurgy, process optimization, project management, reclamation and closure.

Management Team With Proven Track Record

Dulguun Erdenebaatar Director



Tserenbadam Dugeree Director and Chief Operating Officer

Mr. Tserenbadam Dugeree holds bachelor's and master's degrees in law, finance, and accounting, with experience in mining, banking, and legal sectors. He was an executive in banking and finance from 2004 to 2015, led the Legal Department at Erdenet Mining Corporation SOE until 2019, and has been CEO of Boroo Gold LLC since 2021. From August 2024, he is also COO and a board member at Steppe Gold Ltd, and serves on the Banking Lawyers Association board and FRC Mongolia's Monitoring Committee.



Marina Lerner Director

Ms. Lerner, a U.S. citizen, has operated a private tax accounting firm since 1986 and possesses an expertise in domestic and foreign tax planning, financial forensics, fraud prevention and dispute resolution.

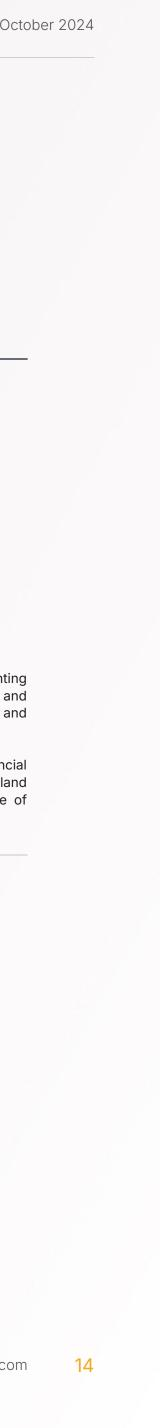
Ms. Lerner is a Certified Public Accountant, Certified Financial Forensic (AICPA), Certified Forensic Accountant Homeland Security Level V and a graduate of the American College of Forensic Examiners.

Steve Haggarty Director



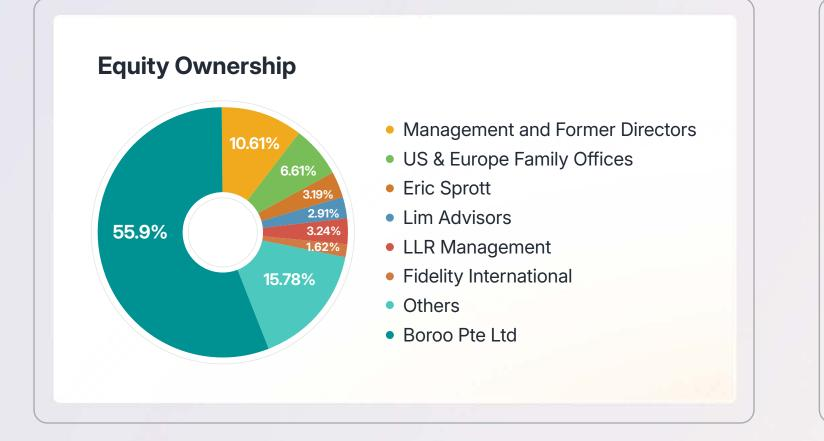
Jeremy South Senior Vice President and Chief Financial Officer

Mr. South has over 35 years of experience in M&A, capital markets and private equity in Europe, North America and Australia, including senior positions in investment banking at Deutsche Bank, NatWest Markets and Deloitte. He has been working in Mongolia since 2011.



Capital Structure

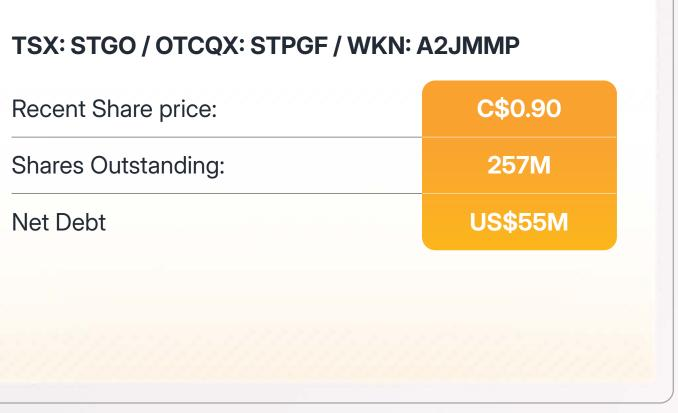




Recent Share price:

Shares Outstanding:

Net Debt



Analyst Coverage

	Date	Target
Stonegate Capital	Jun 2024	C\$2.03 (+125.5%)
Hannam & Partners	Oct 2024	C\$1.86 (+83.8%)



Appendix



About ATO Gold Mine

- ATO Phase I oxide zone in production
- ATO Phase II Expansion: 1.3 Moz AuEq to be recovered in 12 years (2026-2038) including up aprx. 1.03 Moz of Au
- Construction is on-track, fully financed with \$150M project facility, \$50M already drawn and deployed



Expansion & Production Growth

• First gold concentrate from Phase II by mid-2026, with 90Koz AuEq annually

- EBITDA LOM of US\$1.03B and after-tax NPV (7.5%) of US\$422.6M at US\$2,300/oz Au
- and
- Strong local community support



ATO and Mungu Mineral Reserves

0000

ATO Mineral Re	serves as of	r August, 202	23								
	Ore (let)			Average Grades				Metal (koz)			
	Ore (kt)	AuEq (g/t)	Au (g/t)	Ag (g/t)	Pb (%)	Zn (%)	AuEq	Au	Ag		
PROVEN					'						
Oxide	1,159	1.14	0.70	9.50	0.44	0.36	43	26	355		
Transition	361	1.57	0.72	10.32	0.41	0.70	18	8	120		
Fresh	15,728	1.99	1.27	12.92	0.43	0.77	1,007	643	6,554		
Total	17,247	1.92	1.22	12.64	0.43	0.74	1,068	677	7,029		
PROBABLE											
Oxide	905	0.92	0.56	6.71	0.43	0.34	27	16	196		
Transition	372	1.47	0.70	11.35	0.27	0.48	18	8	136		
Fresh	10,606	1.65	1.06	12.62	0.35	0.65	608	361	4,316		
Total	11,883	1.59	1.01	12.13	0.36	0.62	563	385	4,648		
PROVEN & PROBABLE											
Oxide	2,063	1.04	0.64	8.28	0.44	0.35	69	42	551		
Transition	733	1.52	0.71	10.84	0.34	0.59	36	17	256		
Fresh	26,334	1.85	1.18	12.80	0.40	0.72	1,571	1,004	10,870		
Total	29,130	1.78	1.13	12.43	0.40	0.69	1,676	1,063	11,677		

Notes

1. Mineral Reserves estimate was based on Measured and Indicated Resource Estimate by R. Rankin, QP and effective August 27 2022. 7. The open pit mineral reserves are estimated using a cut-off grade of 0.40 g/t AuEq for oxide material and 0.43 g/t AuEq for transition and fresh material.

2. ATO and Mungu Mineral Reserves are effective as of August 27, 2022.

3. Mineral Reserves are included in Mineral Resources.

4. Mineral Reserves are reported in accordance with JORC and CIM and NI 43-101 guidelines.

5. Ore dilution is estimated at 3% and ore loss is 2%.

6. Contained metal estimates have not been adjusted for metallurgical recoveries.


100% Owned Multi-Phase Precious Metals Project

8. Mineral Reserves are contained within an optimised pit shell based on a gold price of \$1,700 per ounce.

9. A conversion factor of 31.103477 grams per troy ounce and a conversion factor of 453.59237 grams per pound are used in the resource and reserves estimates. 10. AuEq has been calculated using the following metal prices: \$1,700/oz gold, \$20/oz silver, \$1,970/t lead, \$2,500/t zinc.

11. Totals may not match due to rounding.

12. The Mineral Reserves are stated as dry tonnes processed at the crusher.



ATO and Mungu Deposits All Resources

.

Catagory	Matarial	$O_{\rm HO}$ (let)			Average Grades			Metal (koz)			
Category	Material	Ore (kt)	AuEq (g/t)	Au (g/t)	Ag (g/t)	Pb (%)	Zn (%)	AuEq	Au	Ag	
	ATO1	12.60	1.83	0.95	5.55	0.68	1.27	745	385	2,256	
leasured	ATO2	3.20	1.01	0.44	3.95	0.49	0.77	105	45	408	
+ Indicated	ATO4	14.70	1.64	1.14	13.67	0.26	0.48	777	540	6,463	
	Mungu	7.50	1.77	1.18	41.39	0.01	0.03	425	283	9,915	
	Total	38.00	1.68	1.03	15.58	0.37	0.68	2,052	1,255	19,042	
	ATO1	1.10	1.34	0.51	4.28	0.56	1.27	46	17	147	
forrad	ATO2	0.50	1.23	0.28	5.76	0.71	1.36	18	4	86	
Inferred	ATO4	2.10	1.03	0.59	15.12	0.19	0.35	71	41	1,043	
	Mungu	1.70	1.20	0.83	25.40	0.01	0.02	65	45	1,379	
	Total	5.40	1.16	0.62	15.39	0.25	0.52	200	108	2,655	

Notes

1. Mineral Reserves estimate was based on Measured and Indicated Resource Estimate by R. Rankin, QP and effective August 27 2022. 7. The open pit mineral reserves are estimated using a cut-off grade of 0.40 g/t AuEq for oxide material and 0.43 g/t AuEq for transition and fresh material.

2. ATO and Mungu Mineral Reserves are effective as of August 27, 2022.

3. Mineral Reserves are included in Mineral Resources.

4. Mineral Reserves are reported in accordance with JORC and CIM and NI 43-101 guidelines.

5. Ore dilution is estimated at 3% and ore loss is 2%.

6. Contained metal estimates have not been adjusted for metallurgical recoveries.




100% Owned Multi-Phase Precious Metals Project

8. Mineral Reserves are contained within an optimised pit shell based on a gold price of \$1,700 per ounce.

9. A conversion factor of 31.103477 grams per troy ounce and a conversion factor of 453.59237 grams per pound are used in the resource and reserves estimates. 10. AuEq has been calculated using the following metal prices: \$1,700/oz gold, \$20/oz silver, \$1,970/t lead, \$2,500/t zinc.

11. Totals may not match due to rounding.

12. The Mineral Reserves are stated as dry tonnes processed at the crusher.



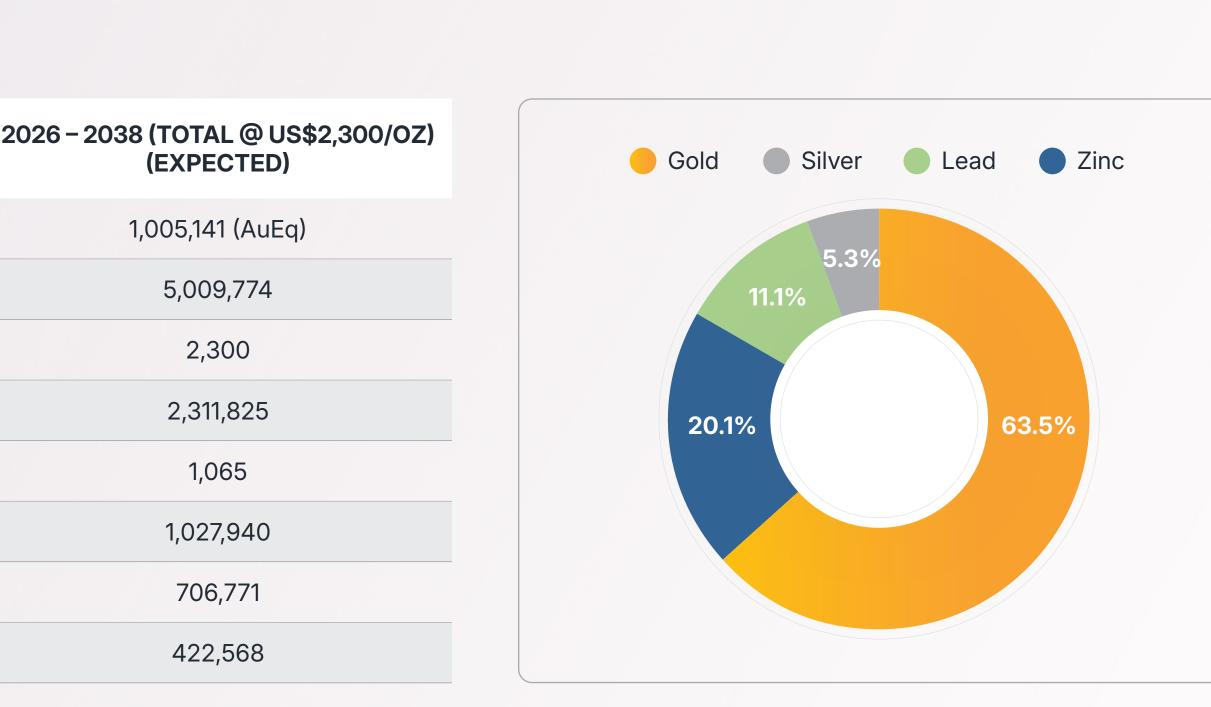
ATO Gold Mine Financial Metrics

ATO Stand Alone KPIs

	2020	2021	2022	2023	IN 2024 AND 2025 (EXPECTED)	2
Au produced (oz)	33,154	12,012	33,300	26,931	31,000	
Ag produced (oz)	35,563	29,705	52,255	80,585	104,984	
Ave Gold Price(\$/oz)	1,822	1,837	1,832	1,948	2,300	
Revenue (\$'000)	58,106	24,050	62,366	54,239	74,240	
AISC (\$/oz)	839	1,476	1,010	1,140	N/A	
EBITDA (\$'000)	24,399	4,909	11,927	11,297	(23,809)	
After-Tax CF (\$'000)	(10,767)	(22,675)	15,717	9,336	(45,449)	
NPV(7.5%)						

* Including Py Concentrate processing at site and related transportation savings

Core Asset Expansion





- Well-positioned and highly profitable operating gold mine, close to major infrastructure



Boroo Gold Mineral Reserves

Boroo Mineral Reserves as of January 01, 2024

	Category	Tonnage (kt)	Average grade (g/t)	Metal (oz)			Category	Tonnage (kt)	Average grade (g/t)	Metal (oz)
	Proven	8,085,000	1.2	313,000			Proven	1,314,000	1.36	57,000
CIP Ore	Probable	3,558,000	1.15	131,000		CIP Ore	Probable	858,000	1.20	33,000
	Proven & Probable	11,644,000	1.19	444,000		Proven & Probable	2,172,000	1.30	90,000	
	Proven	8,457,000	0.3	82,000			Proven	2,223,000	0.33	23,000
Heap Leach Ore	Probable	4,246,000	0.3	41,000		Heap Leach Ore	Probable	1,778,000	0.28	16,000
	Proven & Probable	12,703,000	0.3	123,000			Proven & Probable	4,001,000	0.31	40,000
	Proven	16,542,000	0.74	395,000		Total	Proven	3,537,000	0.71	81,000
Total	Probable	7,804,000	0.69	172,000			Probable	2,636,000	0.58	49,000
	Proven & Probable	24,346,000	0.72	567,000			Proven & Probable	6,173,000	0.66	130,000

Notes


of QP Tuvshinbayar Tumurkhuyag \$2.22/t. Heap leaching costs of 2.39\$/t. Heap leaching recovery 40%. Standards (2014 CIM Definition Standards) and the 2003 CIM Best Practice Guidelines.

1. The effective date of the Mineral Reserve estimate is February 1st, 2024. Mineral Reserves were estimates has been compiled under the supervision 6. Reserves are based on a gold price of \$1,750/oz, mining cost of \$1.77/tonne, milling costs of \$14.99/t and general and administrative costs of 2. The Mineral Reserve estimates were prepared with reference to the 2014 Canadian Institute of Mining, Metallurgy and Petroleum (CIM) Definition 7. In the block model, no additional provisions were introduced to account for external dilution or losses during mining, while these factors always occur to some degree during mining, it would appear from the reliability of the block model relative to the production results obtained to date 3. Reserves estimated assuming open pit mining methods that the required levels of adjustment for these factors has been adequately accounted for in the initial interpolation and later unsmoothing 4. Reserves are reported on a dry in-situ basis introduced during block model creation.

5. The cut-off grade used to report the reserves has been chosen by Game Mine at greater than 0.1 g/t gold for heap leach ore and greater than 8. All figures are rounded to reflect the relative accuracy of the estimate. Numbers may not add exactly due to rounding. 0.43, 0.46 and 0.52 g/t gold for milling depends on mill recovery domain.

Strong Cash **Flowing Assets**

Ulaanbulag Mineral Reserves as of January 01, 2024



Boroo Gold Mineral Resources

Boroo Mineral Resources as of January 01, 2024

	Category	Tonnage (kt)	Average grade (g/t)	Metal (oz)			Category	Tonnage (kt)	Average grade (g/t)	Metal (oz)
	Measured	26,600	0.588	503,000	TOTAL	Measured	4,500	0.616	89,000	
ΤΟΤΑΙ	Indicated	17,300	0.542	302,000		Indicated	8,000	0.485	124,000	
TOTAL	Meas. + Ind	44,000	0.570	805,000		Meas. + Ind	12,400	0.532	213,000	
	Inferred	1,300	0.789	33,000		Inferred	4,300	0.379	52,000	

Notes

- 6. Reserves are based on a gold price of \$1,750/oz, mining cost of \$1.77/tonne, milling costs of \$14.99/t and general and administrative costs of 1. The effective date of the Mineral Reserve estimate is February 1st, 2024. Mineral Reserves were estimates has been compiled under the supervision \$2.22/t. Heap leaching costs of 2.39\$/t. Heap leaching recovery 40%. of QP Tuvshinbayar Tumurkhuyag 2. The Mineral Reserve estimates were prepared with reference to the 2014 Canadian Institute of Mining, Metallurgy and Petroleum (CIM) Definition 7. In the block model, no additional provisions were introduced to account for external dilution or losses during mining, while these factors always Standards (2014 CIM Definition Standards) and the 2003 CIM Best Practice Guidelines. occur to some degree during mining, it would appear from the reliability of the block model relative to the production results obtained to date 3. Reserves estimated assuming open pit mining methods that the required levels of adjustment for these factors has been adequately accounted for in the initial interpolation and later unsmoothing 4. Reserves are reported on a dry in-situ basis introduced during block model creation.

- 5. The cut-off grade used to report the reserves has been chosen by Game Mine at greater than 0.1 g/t gold for heap leach ore and greater than 8. All figures are rounded to reflect the relative accuracy of the estimate. Numbers may not add exactly due to rounding. 0.43, 0.46 and 0.52 g/t gold for milling depends on mill recovery domain.

Strong Cash **Flowing Assets**

Ulaanbulag Mineral Resources as of January 01, 2024




Boroo Gold Mine Financial Metric

Boroo Stand Alone KPIS				
	2021	2022	2023	2024 – 2031 (TOTAL @ US\$2,300/OZ) (EXPECTED)
Au produced (oz)	70,837	61,774	67,315	431,250
Au sold (oz)	70,837	61,774	67,315	431,250
Ave Gold Price(US\$/oz)	1,641	1,708	1,962	2,300
Revenue (US\$'000)	116,260	105,499	132,055	991,930
AISC (US\$/oz)	1,039	1,140	847	900
EBITDA (US\$'000)	32,538	50,982	80,574	536,943
After-Tax CF (US\$'000)	4,737	35,843	51,616	339,437
NPV(7.5%)				260,121



Immediate Strong Cash **Flow Engine**



Contact Steppe

Bataa Tumur-ochir

Chairman and CEO bataa@steppegold.com

Jeremy South

Senior VP and CFO jeremy@steppegold.com

www.steppegold.com

Mongolia's Leading Precious Metals Company

The Company's Head Office:

Shangri-La office, Suite 1201, Olympic street 19A, Sukhbaatar District 1, Ulaanbaatar 14241, Mongolia, Tel/Fax: +976 7732 1914



